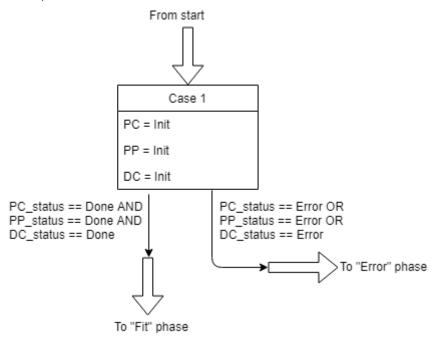
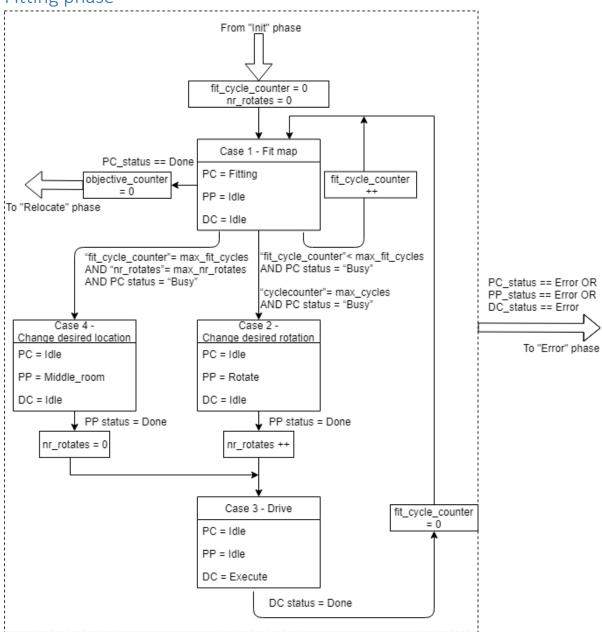
All the phases are split in several steps. Those steps are called cases and each case has a specific action to perform. In this document the flowchart of each phase is shown, together with an explanation of the steps.

Init phase



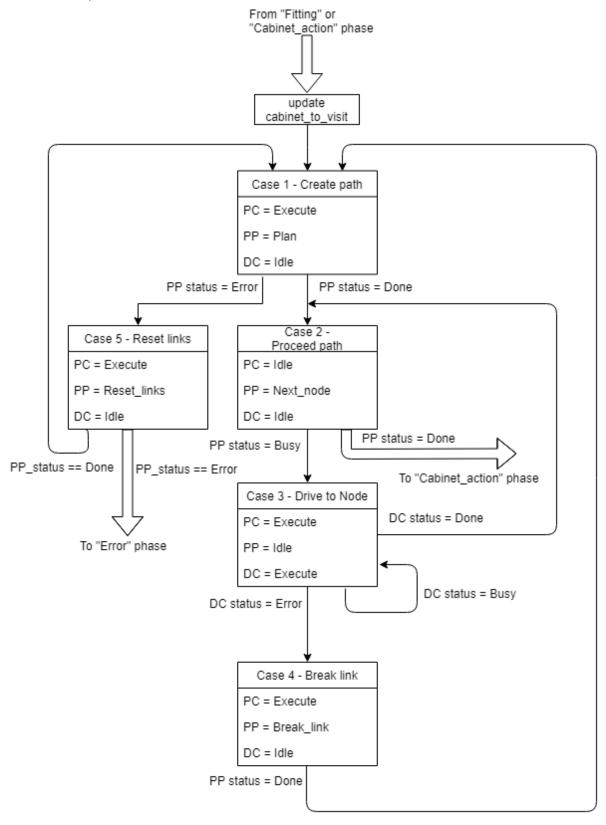
Block	Actions
Taks manager	- Init blockmodes of init values for all blocks - Set blockstatusses to init values for all blocks - Read and store high level tasks - Read taskplanner behavior from file and store
Perceptor	- Read Json file and create map - Generate global map - Set zero coordinates - Create cabinets
Path planner	- Create nodes (around doors, middle of the room, in front of cabinets) - Link nodes
Drive controller	- Init PID controllers

Fitting phase



Case	Actions
Case 1 - Fit	- Obtain laser data - Create local map - Try to fit local map onto global map
Case 2 - Change desired location	- set new desired orientation to (current orientation + predefined angle)
Case 3 - Drive	- drive robot to new desired location/orientation
Case 4 - Change desired location	- Set new desired location to the middle of the room

Relocate phase



Case	Actions
Case 1 - Create path	Calculate path from current position to the desired cabinet along predefined nodes (points) The calculated path consists of a list of nodes that have to be visited in the defined order
Case 2 - Proceed path	Get next node from path and set it as desired position
Case 3 - Drive to node	Drive robot to desired location by actuating the drivetrain of the robot
Case 4 - Break link	Break link between last and next node. Since the drivecontroller was unable to reach the desired node from the last node it is assumed to be blocked. This can be caused by a closed door or a static/dynamic object between the two nodes. In both cases when the path planner calculates a new path it is not desired to plan a path between those two nodes, therefore the link is removed
Case 5 - Reset links	No path is found, while it should be possible. This can be caused by the fact that some links between nodes are removed because it was not possible to drive from one to another. In case it was blocked by a dynamic object a path is possible after resetting all links if no links are reset, exit the program because recalculating a path doesn't make sense at this point

Cabinet action phase

